

QUARTER

JULY/AUG/SEPT

OCT/NOV/DEC

JAN/FEB/MAR

APR/MAY/JUNE

0

4

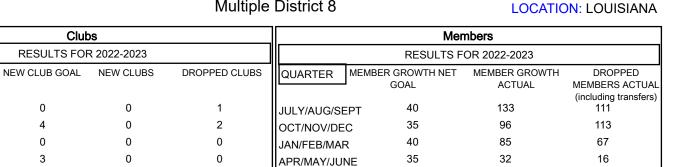
0

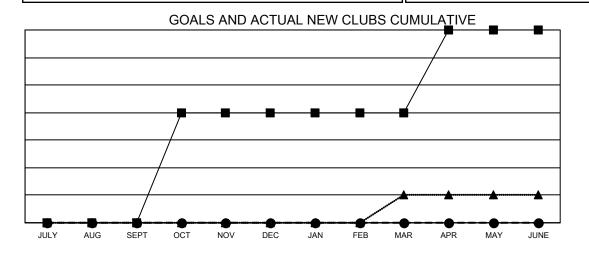
3

GAT MONTHLY MEMBERSHIP PROGRESS REPORT

Results as of: 4/30/2023

Multiple District 8



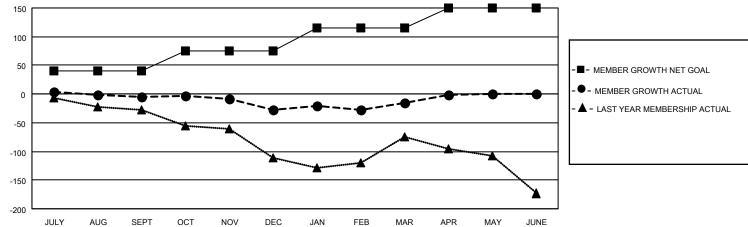


■ - CURRENT YEAR GOALS FOR NEW CLUBS

- CURRENT YEAR ACTUAL NEW CLUBS

- LAST YEAR ACTUAL NEW CLUBS





| DROPPED CLUBS: 3 | | 71 CLUBS OF 132 ADDED 1 OR MORE NEW MEMBERS | GENDER DISTRIBUTION MALE 2,243 (64.83%) | |
|------------------|-----|--|--|----------------|
| DDODDED MEMBERS | | | FEMALE | 1,215 (35.12%) |
| DROPPED MEMBERS | | | NON BINARY | 0 (0.00%) |
| DECEASED | 42 | CLICK HERE FOR CUMULATIVE MEMBERSHIP DATA | PREFER NOT TO ANSWER | 2 (0.06%) |
| CLUB CANCELLED | 44 | | TOTAL FAMILY UNIT MEMBERS 604 | 604 |
| OTHER | 221 | | | |
| TOTAL | 307 | | FAMILY MEMBERS PAYING HAL DUES | F 314 |